Welcome Back!





Outcomes Matter - People Matter - Learning Matters





Welcome

Mr Rogers Headteacher



A bit about me..

- Trained as a teacher in 2008, teaching ICT and Business at MEA in Wythenshawe
- Senior Leader in 4 schools since 2012 including 3 very challenging 'turn around' schools
- Moving from Manchester Academy, Moss Side – led the school to their first Ofsted Good in 10 years
- Excited to continue the amazing work at Sale High



Sale High School



The school of choice for our community, where every child succeeds.

Our Values

People - We work hard at <u>relationships</u> and treat everyone with <u>humanity and</u> <u>respect</u>. We are proud of how well we know each i<u>ndividual</u> and of the love and support we show each member of the Sale High family.

Learning - <u>Personal growth and development</u> continues throughout life. We strive to be <u>the 'very best</u> version of ourselves' every day.

Outcomes - We have <u>high expectations</u> of all students and promote a <u>strong work</u> ethic.



Our Intent

At Sale High School we aim to deliver a curriculum that...

- provides our students with a broad range of essential knowledge and key skills
- is carefully ordered and sequenced in a way that enables students to know more and remember more
- will help students to develop characteristics that equip them for success in school and beyond
- gives them the opportunity to benefit from a wide range of high quality experiences.



Our biggest ever Year 7



Year 11 achieved amazing results

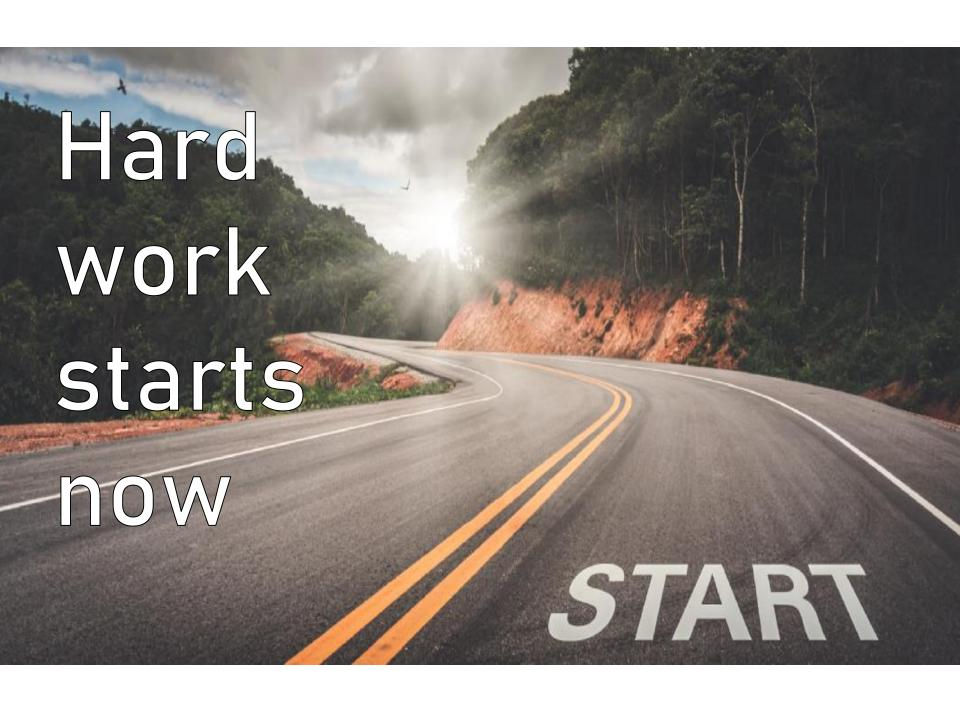
Headlines



The best attainment in the school's history

A positive progress 8 score (indicated)

Above national averages for English and Maths







Sale High School...

An outstanding community of learners, who are:

- ✓ Happy and proud of their school and their achievements
- ✓ Supported, safe and known
- ✓ Strong, resilient and optimistic about life
- ✓ Equipped to make a positive change in the world

Year 8 Welcome Evening

Mr. Reeve, Assistant Headteacher




How do we best support our children at school?



ATTENDANCE, HOMEWORK, BEHAVIOUR, EQUIPMENT, SLEEP

- Attendance no family holidays in term time, no 'soft' absences
- Check satchel:one Show My Homework and support the completion of homework tasks
- Regularly check SIMS and support positive behaviour for learning
- Help your child to avoid completely avoidable conflict over basics such as uniform, punctuality etc
- Support them in meeting deadlines and starting revision early enough
- **Equipment** pen, pencil, ruler, lined paper, highlighter pens, flashcards, notebooks, a bag
- Knowledge organiser
- Sleep gaming and social media can become real problems at this age



- Attendance, behaviour and achievement points and school report
- Term and INSET dates
- Update your contact details
- If you have more than one child at school, you will have access to information for all your children, from the same app.







- ➤ Homework is set *online* using 'Show My
 Homework/Satchel One' link on the school website.
- Students use the app or the website to see what homework needs to be completed and when it is due.
- ➤ Parents get their own accounts and need to download the app
- Access to homework tasks 24 hours a day, 7 days a week
- ➤ Parents and students **receive notification** the day before a homework deadline.

Curriculum





- English Language/Literature
- Mathematics
- Science
- RE
- Geography
- History
- Languages
- Expressive arts (music, art, drama)
- Technology (Computer Science, Design and Technology, Food and Nutrition.)



		What your child will study	in Year 8	
Subject	Autumn Term	Spring Term	Summer Term	Extended Curriculum (recommended additional reading/websites/visits for use at home)
Art	Students create work based on the theme of Endangered Species and our environment. They research the plight of endangered animals Looking at the work of Dave White, for inspiration into creating endangered animal images in soft pastel. Penell drawing is our initial starting point and grid devices to record are used to develop accuracy in observational drawing work. They will undertake studies of Tigers, Rhinos, Giraffes, during class and homework in tonal pencil. This gate them ready for their large animal soft pastel image of their chosen endangered animal. Written work on Dave white allows them to study the themes that artists use to convey to the viewer.	Continuing with the Endangered theme students now begin to look at the reasons for the plight of these animals and create imagery that best conveys this message. They use collage, watercolours and tonal pen to generate their own ideas. At this stage students are encouraged to plan their own unique ideas for a composition and are much more independent in the process. The work of Beatrice Coron is a starting point for a background to their piece using paper cut outs. Their written work is extended to include annotations in their sketchbook of their ideas and plans.	Students continue with the theme of Endangered Species. They will produce a final piece incorporating earlier skills and elements from terms one and two.	DaveWhiteart.com has an excellent collection of his work with biographical information and a biog. http://www.worldwildlife.org/ has all of the information needed to research the pilght of these animals. https://kwida.tato.org.uk/ is an excellent site where students can post their own images and create a mini site. http://www.mgkids.co.uk/animal 5. Has some excellent activities and information on wildlife.

Reports and Parents Evening



- November-December: winter exam series
- January winter exam report
- > February written report
- 25th April Parents Evening (this maybe subject to change or/and held virtually)
- > April-May: summer exam series
- June summer exam report

Ist Quintile

Highest performing 20% of students

2nd Quintile

Second highest performing 20% of students

3rd Quintile

Third highest performing 20% of students

4th Quintile

Fourth highest performing 20% of students

5th Quintile

Fifth highest performing 20% of students

Our NEW way of reporting on progress

- Students will initially be ranked using the average of their KS2 scores in reading and maths and assigned a quintile, so the year group will be divided into 5 groups.
- ➤ After each exam series (summer and winter) students will be ranked and reassigned a quintile based on their new results.
- Students should aim to maintain or surpass their previous quintile and make overall progress from their starting quintile.

M – Motivated A – Active P –Passive D - Disengaged E – Excellent
G – Good
S – Satisfactory
V – Variable
P - Poor

Subjects	Key Stage 2 quintile	Winter Quintile	Summer Quintile	Attitude to Learning (ATL)	Hon. work
Art	2	1	2	M	S
Drama	2	2	1	А	E
English	2	2	1	M	E
Geography	2	2	3		
History	2	2	1		
Maths	2	3	5		
Music	2				
PE	2				
RE	2				
Science	2				
Technology	2				

Subject	Test %	Mean average for year group	Top 10 percentile
Art			
Drama			
English			
Geography			
History			

Exam and revision practice



Winter Exams

- > Revision to start: 16th October (before half term)
- **Exam week** starts: 27th November (in classrooms)

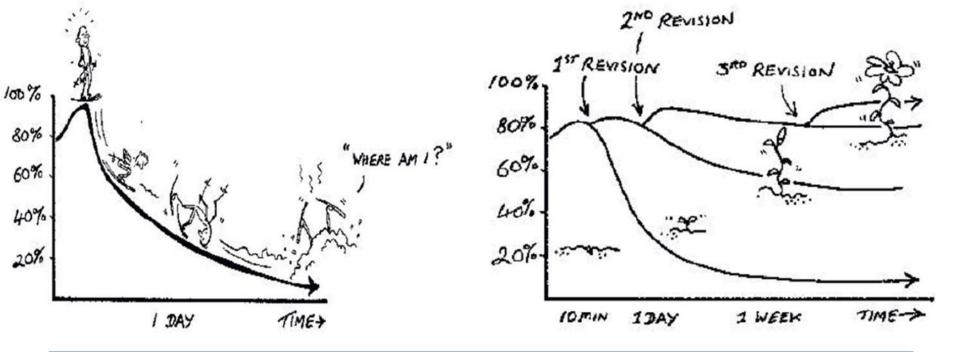
Summer Exams

- > Revision to start: 18th March (before the Easter break)
- **Exam week** starts: 29th April (most exams in the classroom, some in the sports hall)

How to support our children during exam series



- Ensure they prepare thoroughly for winter and summer exams
- Support them in creating and sticking to revision timetables
- > Talk to them about their subjects and revision
- ➤ Make sure they are revising effectively active revision
- > No Phones/PC's in room when revising
- > Ensure they understand that sacrifices are necessary
- > Get in touch when there are challenges no quitting!



The bulk of revision has to take place at home



Knowledge Organisers



- Given out to years 7,8,9 (for free) every term
- Students are expected to have them in the lesson at all times
- If they lose them they must purchase a new one for £2
- Core knowledge, essential facts, key words and definitions, examples, summaries
- It does not replace the teacher and is NOT the whole curriculum
- Pages are often chunked into sections and facts- organised to help memory
- Support homework, revision for exams, fill knowledge gaps, used in class



- ✓ Healthy sleep patterns
- ✓ Limit screen time
- ✓ Talk to supportive people
- ✓ Take regular exercise
- ✓ Spend time outside
- ✓ Schedule enjoyable activities
- ✓ Plan your work /write 'to do' lists
- ✓ Practise a positive mental attitude

Form Tutors

Form	Form Teacher	Room for this evening
8A	Mr Platt	50
8B	Miss Pederson	51
8C	Mr Sutton	52
8D	Miss Cowell-Barlow	53
8W	Mr Lee	54
8X	Miss Thompson	56
8Y	Mr Cutteridge	55
8Z	Mr Lovell	57

The Five School houses

<u>King House – Martin Luther King</u> <u>Mr Reeve</u>

<u>Pankhurst House – Emmeline</u>

<u>Pankhurst</u>

Miss Conce

Courageous

Persistent

Unifying

Passionate

> Peaceful

<u>Attenborough House – David Attenborough</u> Powerful

<u>Mr Williams</u>

<u>Turing House – Alan Turing</u> <u>Mr Scully</u> <u> Howard House – Kirsty Howard</u>

Mr Cree

Inquisitive

Brave

Determined

Caring

Creative

Compassionate

Weekly Form Schedule

- 1. PSHE
- 2. News round/great debate
 - 3. Assembly
 - 4. Reading
 - 5. Quiz/Housekeeping

	7	8	9	10	11
Mon	Reading	Reading	Reading	Year Assembly	
Tues	Newsround/Big Debate	Newsround/Big Debate	Year Assembly	Reading	
Weds	Quiz*/Housekeeping#	Year Assembly	Newsround/Big Debate	Newsround/Big Debate	
Thurs	PSHE			Year Assembly/PSHE	
Fri	Year Assembly	Quiz*/Housekeeping#	Quiz*/Housekeeping#	Quiz*/Housekeeping#	
On weeks where House assemblies are held these activities can be re-ordered so that form tutors still deliver all elements of the programme					

Outcomes Matter – People Matter – Learning Matters

YEAR 8 EXTRA CURRICULAR ACTIVITIES

~ ^(\ \ \ \ \ \	The second secon				
Activity	Teacher	Day	Time	Location	S.
Band Practice	Miss Bussell	Every Day	Break/Lunch Booking	Guitar Room	
Guitar Ensemble	Miss Bussell	Monday Week A & B	10:15 - 10:45	Guitar Room	1
Interfaith Club	Miss Burke & Miss Simmonds	Monday Week B	12:30 - 13:10	Room 32	
Sports Club	Mr Kelly & Miss Thomas	Monday Week A Wednesday Week B	12:30 - 13:10	Sports Hall	
Production Vocal Practice	Miss Bussell	Monday & Wednesday Week A & B	After School	Room 13	
Girls' Football	Miss McCarron & Miss Brett	Monday Week A & B	After School	Sports Hall	
KS3 Rugby	Mr Reid & Mr Clarke	Monday Week A & B	After School	Sports Hall	
Platinum Stars Theatre Company (audition only)	Miss Jones	Monday & Wednesday Week A & B	After School	Room 9	
Netball Year 8 & 9	Miss Thomas & Miss Brett	Tuesday Week A & B	After School	Sports Hall	
Science Club	Miss Barlow & Mr Proud	Wednesday Week A	12:30 - 13:10	Room 37	
Japanese Club	Miss Petty	Wednesday Week B	12:30 - 13:10	Room 52	
Football	Mr Lovell & Mr Sutton	Wednesday Week A & B	After School	Football Field	
Crochet Club	Miss Pedersen	Thursday Week B	13:35 - 14:10	Room 38	
Film Club	Miss Roland	Friday Week A	12:30 - 13:10	Room 53	
Mindfulness Colouring	Miss Heavyside	Friday Week B	12:30 - 13:10	Room 55	
Junior Choir	Miss Bussell	Friday Week A & B	Afternoons (on rotation)	Room 11/12	V

AMMENIDANCE



< 92% POOR

- Drastic effect on academic achievement
- 2+ weeks of learning missed

93—97% AVERAGE

Cause for concern

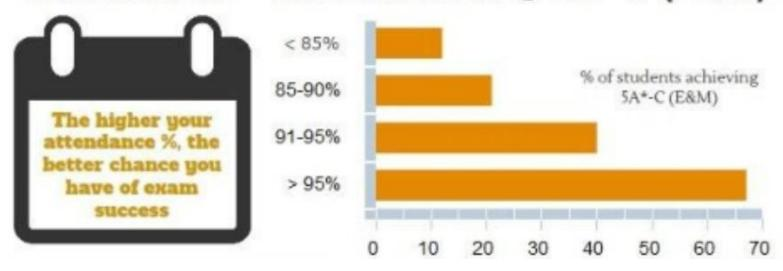
98-100% EXCELLENT



Attendance



Attendance = Achievement @ 5A*-C (E&M)





Sale High School



Travelling to and from school...

- You are a Sale High School student and when travelling to and from school you
 must conduct yourself in a mature manner.
- You must take decisions to keep yourself safe and prevent injuries or accidents.
- Represent our school positively in the community
- Ensure whilst traveling on public transport we behave appropriately.



Road Safety



- The Roads outside our school are very busy and can become dangerous at the start and end of school
- Remind your child how to cross the road safely they can be very energetic at the end of the day
- Park a little further away from the main school gates down a side street – making a prior arrangement with your child
- Never park or drop off on the yellow zig zags



Behaviour



SHARP SYSTEM

- SIMS app for parents
 - Achievement points (linked to rewards)
 - Behaviour points
- Uniform
 - While wearing SHS uniform students are our representatives and we expect the same high standards of behaviour and courtesy in the community as we would in school
- Bullying
 - Repeated and unprovoked behaviour that is intended to hurt someone either physically or emotionally
 - Incidences should be reported to the pastoral team
 - SHARP System

SALE HIGH School Rules



Ready	Respectful	Safe
Uniform – Correct & Smart	Respect everyone in school	Follow one way system/Walk along dual corridors on the left
Attendance	Take responsibility for actions	Report bullying & unkindness
Equipment – Be ready for all lessons.	Listen attentively	Refrain from chewing and eating in class
Behave in a positive way in school and in the community.	Have a strong work ethic	Drink water not sugary drinks
	Respect all school and personal property.	Bring healthy snacks to school
		Keep mobiles switched off.

Uniform and PE Kit



PE Kit	Uniform	Equipment
Sensible Trainers	No Trainers	School bag
Sale High PE Kit ONLY	No Fake Nails	Pen
Blue or Black tracksuit	Natural hair colours only	Pencil
bottoms		Ruler
No Hoodies or tracksuits	No Piercings	Any other suitable stationery
	Shirt tucked in	(e.g. rubber, sharpener)
	Blazer on	Knowledge Organiser (yr7-9)

The Five School houses

King House – Martin Luther King Mr Reeve

Pankhurst House – Emmeline

Pankhurst

Miss Conce

Courageous

Persistent

Unifying

Passionate

> Peaceful Attenborough House - David Attenborough Powerful

Mr Williams

<u>Turing House – Alan Turing</u> Mr Scully

<u>Howard House – Kirsty Howard</u>

Mr Cree

Inquisitive

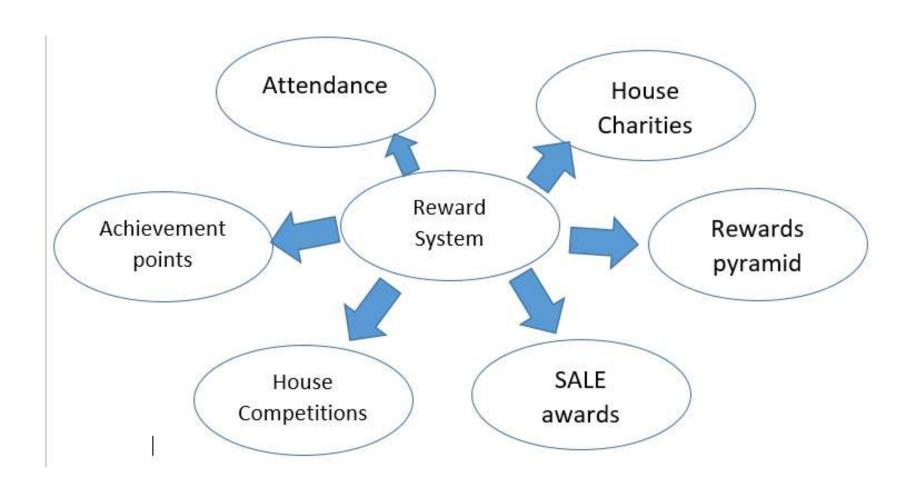
Brave

Determined

Caring

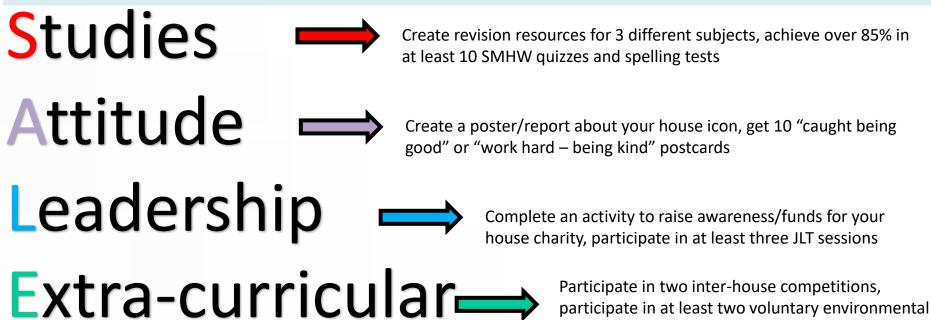
Creative

Compassionate



S.A.L.E scheme

We believe our students should be leaving Sale High School with a wide range of skills and qualities to help them in life beyond year 11. Grades are great, but also other achievements. With S.A.L.E, there should be something for every student:



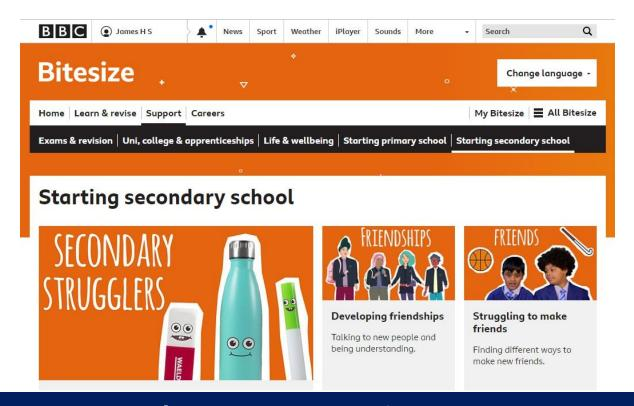
If a student receives 5 in a category, they will receive the corresponding badge

activities around school

Resilience



Making the change to secondary school can be daunting and an emotionally difficult time for some children.



Resilience/Friendships



- Children are often friends one day and then fall out the next
- Parents need to support them in understanding that as they grow older they don't need to be friends with everyone but still need to get along and learn to work with others even if they are not friends

Resilience – Online Safety



Five tips about mobile phones and social media:

- 1. Be open and communicate about their mobile phone and computer usage so you are aware of what apps and websites your children are using. Cyber-bullying through social media can be a problem
- Keep phones out of bedrooms at night. Children need more sleep than adults to function at their best and find it very difficult to regulate their own screen time.
- 3. Explore the real world. Going on trips, experiencing new places and meeting new people gives children wider life skills

Five tips about mobile phones and social media:



- 4. Encourage children to speak up if they're feeling down Some aspects of the internet can make us upset, anxious and worried. Talk to your child about how there's nothing wrong with feeling those emotions but it's important not to keep them to themselves
- 5. Support the school's rules on mobile phones Phones must switched off and in the bottom of their bags Phones will be confiscated and placed in student services for collection at the end of the day Using a device in lessons or social times results in a C3 detention

Extra Information



- Electronic systems
 ParentPay
 Show My Homework (SMHW)/Satchel:One
 SIMs App
- Extra Curricular Clubs
- Leadership Ladder
- Headteacher Surgery

